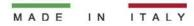


Discover the **Dynamic and Static WAYFINDING** Solutions

A signage system is a useful tool for people who need to orient themselves inside and outside the buildings.








Why is it essential to have a good wayfinding system?

- 1 to quickly locate places and services;
- 2 to support the architecture;
- 3 to optimize travel times;
- 4 to immediately identify entrances and exits;
- 5 to ensure a digital and interactive experience for customers;
- 6 to develop a guidance system that meets the needs of People with disabilities;
- 7 to identify the functions of the various offices, premises, halls, bedrooms, etc.



The Plus



Simple uploading of content

MEDIA CHROME® and **MEDIA TOTEM** offers immediate and dynamic options for uploading multimedia content. You can use the USB port simply by inserting the device into the panel or choose the LAN connection, in order to start the remote upload. Finally, in the version with NUC, with Windows operating system it is possible to connect all compatible devices to load the contents.



Accessories: Magnetic Frame

MEDIA CHROME® and LED CHROME products can be enriched with original colored or bright RGB frames, fixed with discreet magnets. The COLOR FRAME frames can be removed or replaced in a few moments, and are available in 2 versions: wood with a smooth or embellished surface and in an RGB luminous version.




Simple and quick message change

A transparent methacrylate sheet combined with a magnetic strip along the sides allows easy opening and guarantees hermetic closure. By lifting the magnetic frame, the LED CHROME system allows a quick replacement of the poster: open, remove and replace.

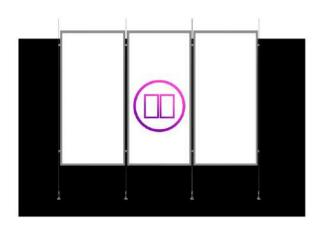


The Plus




Solutions suspended on low voltage cables or stylus

MEDIA CHROME® and LED CHROME products are characterized by a **low voltage power supply, an additional guarantee of safety**. Their fixing on cables or stylus guarantees a light and dynamic design to the product, which can be installed anywhere, inside and in shop windows.



Componable systems to create compositions

LED CHROME with its unique characteristics, allows you to create real compositions and sets. Thanks to its system on cables and tensioners, it is possible to combine several panels, both vertically and horizontally, creating highly visible compositions.




Modern and elegant design

The **dynamic and static FLEX solutions are designed specifically for your communication.** Elegant and discreet solutions that can be positioned in any environment, guaranteeing a remarkable visual impact. Our designers study how to make products more and more performing, resistant, aesthetically pleasing and flexible on a functional level.



MEDIA CHROME® digital panel is designed for use in all environments, such as **banks**, **shops**, **hotels**, **museums**, **airports**, **public bodies**, **shopping centers**, **companies**, **hospitals**, **subways**, **railway stations**...




Features:

- quickly locate places and services; - optimize travel times; - immediately identify entrances and exits; - ensure a digital and interactive experience;





MEDIA CHROME® digital panel is designed for use in all environments, such as **banks**, **shops**, **hotels**, **museums**, **airports**, **public bodies**, **shopping centers**, **companies**, **hospitals**...



Features:

- quickly locate places and services; - optimize travel times; - immediately identify entrances and exits; - ensure a digital and interactive experience;



MEDIA CHROME® digital panel is designed for use in all environments, such as **banks**, **shops**, **hotels**, **museums**, **airports**, **public bodies**, **hospitals shopping centers**, **companies**, **offices**...




Features:

- quickly locate places and services; optimize travel times; immediately identify entrances and exits; ensure a digital and interactive experience;
- direct passengers to areas that you consider most appropriate; provide updated information and indications.



MEDIA CHROME® digital panel is designed for use in all environments, such as **banks**, **shops**, **hotels**, **museums**, **airports**, **public bodies**, **shopping centers**, **companies**...



Features:

- quickly locate places and services; - optimize travel times; - immediately identify entrances and exits; - ensure a digital and interactive experience;



You're looking at MEDIA TOTEM

MEDIA TOTEM digital freestanding totem is designed for use in all environments, such as **hospitals**, **banks**, **shops**, **hotels**, **museums**, **airports**, **public bodies**, **shopping centers**, **companies**, **subways**, **railway stations**...



Features:

- quickly locate places and services; - optimize travel times; - immediately identify entrances and exits; - ensure a digital and interactive experience;



You're looking at MEDIA TOTEM

MEDIA TOTEM digital freestanding totem is designed for use in all environments, such as **hospitals**, **banks**, **shops**, **hotels**, **museums**, **airports**, **public bodies**, **shopping centers**, **companies**, **subways**, **railway stations**...



Features:

- quickly locate places and services; - optimize travel times; - immediately identify entrances and exits; - ensure a digital and interactive experience;





You're looking at INTERACTIVE KIOSK

INTERACTIVE KIOSK digital freestanding kiosk is designed for use in all environments, such as **banks**, **shops**, **hotels**, **museums**, **airports**, **public bodies**, **shopping centers**, **universities**, **companies**, **subways**, **railway stations**...



Features:

- quickly locate places and services; - optimize travel times; - immediately identify entrances and exits; - ensure a digital and interactive experience;



You're looking at DIGITAL DOOR SIGN

DIGITAL DOOR SIGN out digital door is designed for use in all environments, such as **companies**, **banks**, **hotels**, **public bodies**, **universities**, **hospitals**, **auditoriums** ...



Features:

- quickly locate places and services; - optimize travel times; - immediately identify entrances and exits; - ensure a digital and interactive experience;



LED CHROME luminous panel is designed for use in all environments, such as **museums**, **airports**, **public bodies**, **shopping centers**, **subways**, **railway stations**, **hospitals**...



Features:

- quickly locate places and services; - optimize travel times; - immediately identify entrances and exits; - provide information and directions to visitors;



LED CHROME luminous panel is designed for use in all environments, such as **museums**, **airports**, **public bodies**, **shopping centers**, **subways**, **railway stations**, **hospitals**...



Features:

- quickly locate places and services; - optimize travel times; - immediately identify entrances and exits; - provide information and directions to visitors;





LED CHROME luminous panel is designed for use in all environments, such as **museums**, **airports**, **public bodies**, **shopping centers**, **subways**, **railway stations**, **hospitals**...



Features:

- quickly locate places and services; optimize travel times; immediately identify entrances and exits; provide information and directions to visitors;
- direct passengers to areas that you consider most appropriate.





LED CHROME luminous panel is designed for use in all environments, such as **museums**, **airports**, **public bodies**, **shopping centers**, **subways**, **railway stations**, **hospitals**...



Features:

- quickly locate places and services; - optimize travel times; - immediately identify entrances and exits; - provide information and directions to visitors;



LED CHROME luminous panel is designed for use in all environments, such as **museums**, **airports**, **public bodies**, **shopping centers**, **subways**, **railway stations**, **hospitals**...



Features:

- quickly locate places and services; - optimize travel times; - immediately identify entrances and exits; - provide information and directions to visitors;



You're looking at LED INDEX TOTEM

LED INDEX luminous freestanding totem is designed for use in all environments, such as **shops**, **banks**, **museums**, **airports**, **public bodies**, **companies**, **restaurants**, **hotels**, **subways**, **railway stations**, **hospitals**, **universities**...



Features:

- quickly locate places and services; - optimize travel times; - immediately identify entrances and exits; - provide information and directions to visitors;





You're looking at INDEX TOTEM

INDEX freestanding totem is designed for use in all environments, such as **shops**, **banks**, **museums**, **airports**, **public bodies**, **companies**, **restaurants**, **hotels**, **subways**, **railway stations**, **hospitals**, **universities**...



Features:

- quickly locate places and services; - optimize travel times; - immediately identify entrances and exits; - provide information and directions to visitors;





You're looking at INDEX TOTEM

INDEX freestanding totem is designed for use in all environments, such as **shops**, **banks**, **museums**, **airports**, **public bodies**, **companies**, **restaurants**, **hotels**, **subways**, **railway stations**, **hospitals**, **universities**...



Features:

- quickly locate places and services; - optimize travel times; - immediately identify entrances and exits; - provide information and directions to visitors;





You're looking at INDEX TOTEM

INDEX freestanding totem is designed for use in all environments, such as **shops**, **banks**, **museums**, **airports**, **public bodies**, **companies**, **restaurants**, **hotels**, **subways**, **railway stations**, **hospitals**, **universities**...



Features:

- quickly locate places and services; - optimize travel times; - immediately identify entrances and exits; - provide information and directions to visitors;





You're looking at SIGN LINE (Wall version and Window version)

SIGN LINE non-luminous panels is designed for use in all environments, such as **shops**, **banks**, **museums**, **airports**, **public bodies**, **companies**, **restaurants**, **clubs**, **hotels**, **offices**, **hospitals**, **schools**...



Features:

- quickly locate places and services; - quickly identify directional information; - provide information and directions to visitors;



You're looking at SIGN LINE (Hang version and ALLFLEX version)

SIGN LINE non-luminous panels is designed for use in all environments, such as **shops**, **banks**, **museums**, **airports**, **public bodies**, **companies**, **restaurants**, **clubs**, **hotels**, **offices**, **hospitals**, **schools**...



Features:

- quickly locate places and services; - quickly identify directional information; - provide information and directions to visitors;





You're looking at SIGN POST

SIGN LINE non-luminous panels is designed for use in all environments, such as **shops**, **banks**, **museums**, **airports**, **public bodies**, **companies**, **restaurants**, **clubs**, **hotels**, **offices**, **hospitals**, **schools**...



Features:

- quickly locate places and services; - quickly identify directional information; - provide information and directions to visitors;





You're looking at SIGN LINE (ALLFLEX version)

SIGN LINE non-luminous panels is designed for use in all environments, such as **shops**, **banks**, **museums**, **airports**, **public bodies**, **companies**, **restaurants**, **clubs**, **hotels**, **offices**, **hospitals**, **schools**...



Features:

- quickly locate places and services; - quickly identify directional information; - provide information and directions to visitors;



You're looking at SIGN LINE (Window version and ALLFLEX version)

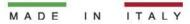
SIGN LINE non-luminous panels is designed for use in all environments, such as **shops**, **banks**, **museums**, **airports**, **public bodies**, **companies**, **restaurants**, **clubs**, **hotels**, **offices**, **hospitals**, **schools**...



Features:

- quickly locate places and services; quickly identify directional information; provide information and directions to visitors;
- direct passengers to areas that you consider most appropriate; identify the functions of the various areas or offices, and more.





You're looking at SIGN LINE (Window version)

SIGN LINE non-luminous panels is designed for use in all environments, such as **shops**, **banks**, **museums**, **airports**, **public bodies**, **companies**, **restaurants**, **clubs**, **hotels**, **offices**, **hospitals**, **schools**...



Features:

- quickly locate places and services; - quickly identify directional information; - provide information and directions to visitors;





You're looking at SIGN LINE (Desk version)

SIGN LINE non-luminous panels is designed for use in all environments, such as **shops**, **banks**, **museums**, **airports**, **public bodies**, **companies**, **restaurants**, **clubs**, **hotels**, **offices**, **hospitals**, **schools**...



Features:

- quickly locate places and services; - quickly identify directional information; - provide information and directions to visitors;



You're looking at SIGN LINE (Customized panel version)

SIGN LINE non-luminous panels is designed for use in all environments, such as **shops**, **banks**, **museums**, **airports**, **public bodies**, **companies**, **restaurants**, **clubs**, **hotels**, **offices**, **hospitals**, **schools**...



Features:

- quickly locate places and services; - quickly identify directional information; - provide information and directions to visitors;





You're looking at SIGN LINE (Wall version)

SIGN LINE non-luminous panels is designed for use in all environments, such as **shops**, **banks**, **museums**, **airports**, **public bodies**, **companies**, **restaurants**, **clubs**, **hotels**, **offices**, **hospitals**, **schools**...



Features:

- quickly locate places and services; - quickly identify directional information; - provide information and directions to visitors;

- direct passengers to areas that you consider most appropriate; - identify security features; - identify the functions of the various areas or offices, and more.



You're looking at EXCHANGE (Wall version and Hang version)

EXCHANGE non-luminous panels is designed for use in all environments, such as **shops**, **banks**, **museums**, **airports**, **public bodies**, **companies**, **restaurants**, **clubs**, **hotels**, **offices**, **hospitals**, **schools**...



Features:

- quickly locate places and services; - quickly identify directional information; - provide information and directions to visitors;





You're looking at EXCHANGE (Wall version)

EXCHANGE non-luminous panels is designed for use in all environments, such as **shops**, **banks**, **museums**, **airports**, **public bodies**, **companies**, **restaurants**, **clubs**, **hotels**, **offices**, **hospitals**, **schools**...



Features:

- quickly locate places and services; - quickly identify directional information; - provide information and directions to visitors;

- direct passengers to areas that you consider most appropriate; - dissemination of descriptive texts; - identify the functions of the various areas or offices, and more.





You're looking at EXCHANGE (Flag version)

EXCHANGE non-luminous panels is designed for use in all environments, such as **shops**, **banks**, **museums**, **airports**, **public bodies**, **companies**, **restaurants**, **clubs**, **hotels**, **offices**, **hospitals**, **schools**...



Features:

- quickly locate places and services; - quickly identify directional information; - provide information and directions to visitors;





You're looking at GRAPHIC (Flag version)

GRAPHIC customized panels is designed for use in all environments, such as **shops**, **banks**, **museums**, **airports**, **public bodies**, **companies**, **restaurants**, **clubs**, **hotels**, **offices**, **hospitals**, **schools**...



Features:

- quickly locate places and services; quickly identify directional information; provide information and directions to visitors;
- direct passengers to areas that you consider most appropriate; identify the functions of the various areas or offices, and more.





Turn the page and choose the model that suits you best!

Please visit www.tendiflex.it - www.flex.it








MEDIA CHROME®

Digital Solution

MEDIA CHROME® solutions allow the communication of contents such as high resolution images and videos with audio, managed by a simple schedule that can be updated locally or remotely.

The MEDIA CHROME® are characterized by a low voltage power supply, a further guarantee of safety of use, by a high brightness.

Available formats (horizontal and vertical):









MEDIA TOTEM

Digital Solution

The solution proposed by the MEDIA TOTEM self-supporting structures offers the maximum of traditional dynamic communication with high brightness, which can be further enriched by touchscreen functions or customized thanks to various software, available on request. the schedule of movies and images with Full HD audio of the totems can be updated locally or remotely.

Available formats:











INTERACTIVE KIOSK

Digital Solution

INTERACTIVE KIOSK is a perfect combination of technology, usability and design, particularly suitable for multimedia applications where it is necessary to add value to one's communications. It is available with a 43 "display featuring a twelve-touch touchscreen and a wide range of useful options to suit all self-service and directional signage applications.

Available formats:











DIGITAL DOOR SIGN

Digital Solution

The outdoor panels meet digital technology in DIGITAL DOOR SIGN, an innovative internal signage system that uses the latest generation multimedia standards to keep the information up-to-date. With DIGITAL DOOR SIGN you can book and manage the meeting rooms and offices of your business in a smart and quick way, guaranteeing order and organization.

Available formats:









Terminal 🛰 🛩

P 🚔 🖨 Rental Cars

LED CHROME

Static Solution

LED CHROME offer elegance combined with the best of LED technology in order to achieve the best in communication. A transparent plate combined with a magnetic strip along the sides allows easy opening and guarantees hermetic closure. Lift the magnetic frame of the LED CHROME to replace your message: open, remove, insert the new message.

Available formats (suitable for wayfinding):

30x100 cm	50x200 cm	100x50 cm	200x50 cm
30x140 cm	70x200 cm	140x30 cm	200x70 cm
50x140 cm	100x30 cm	140x50 cm	









INDEX & LED INDEX

Static Solution

LED INDEX, the indoor totem, is a self-supporting sign display. The simplicity of the lines and the functionality linked to the change of the message make it completely new compared to what has been offered on the market up to now. A transparent plate combined with a magnetic strip along the sides allows easy opening and guarantees hermetic closure. Lift the magnetic frame of the LED INDEX to replace your message: open, remove, insert the new message.

Available formats (suitable for wayfinding):

30x100 cm	50x100 cm
30x140 cm	50x140 cm







SIGN LINE

Static Solution

The purity of design of the fixing block, combined with the transparency of the surfaces, make SIGN LINE one signage solution that enhances any environment and enhances any message. Lift the magnetic frame of the SIGN LINE to replace your message: open, remove, insert the new message.

Some formats available (suitable for wayfinding): wall, glass, flag and suspended.

A6 (vert. and land.)	15x15 cm	30x15 cm	50x21 cm
A5 (vert. and land.)	21x21 cm	30x30 cm	70x21 cm
A4 (vert. and land.)	A3 (vert. and land.)	50x15 cm	100x21 cm







EXCHANGE

Static Solution

The ease of message substitution is one of the salient features that distinguishes the EXCHANGE solution. The ALLFLEX structure allows you to host the EXCHANGE solutions, on steel cables or stylus bars, through an elegant composition of simple but effective display elements, whose modularity allows you to create infinite compositions and customize every display need.

Some formats available (suitable for wayfinding): wall, glass, flag and suspended.

A6 (vert. and land.)	15x15 cm	30x15 cm	50x21 cm
A5 (vert. and land.)	21x21 cm	30x30 cm	70x21 cm
A4 (vert. and land.)	A3 (vert. and land.)	50x15 cm	100x21 cm







GRAPHIC

Static Solution

GRAPHIC is a light, elegant and easy to install display system. Composed of customizable methacrylate panels, GRAPHIC is available in the most varied formats and finishes that match any architectural style in which they are inserted.

Some formats available: wall or flag.


34x22 cm	46x22 cm	54x30 cm	74x30 cm
34x43 cm	46x43 cm	54x71 cm	74x101 cm
34x51 cm	54x15 cm	54x101 cm	104x71 cm







Did you know that **FLEX** is...



View more on **www.flex.it**



FLEX s.r.l. Via G. Bargnani, 11 25135 Brescia (BS) - Italy Phone +39 030 35.310.05 Fax +39 030 35.310.22